





The Terrestrial and Cable Receiver PING T2/C supports USB WiFi for the following Internet Apps.

* The connection is achieved with an optional USB WiFi Dongle (07-02-0002 WiFi EDI-Mega).

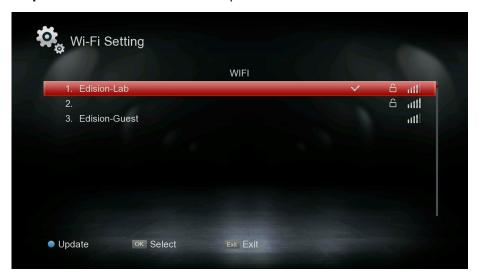
Advantages:

• USB WiFi Support for Internet Applications* such as YouTube, Stalker TV, Xtream, WebTV, Shoutcast, Dailymotion, Weather and online HTTP Software Update.

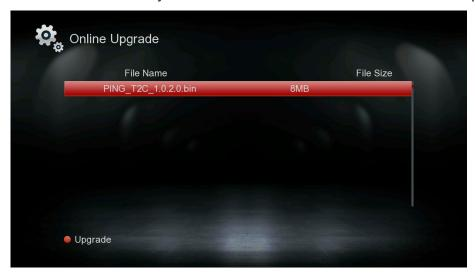
Step 1. Menu -> Media/Internet-> Network Setting -> Network -> WIFI -> Scan (red button)



Step 2. Select SSID and set the WiFi password



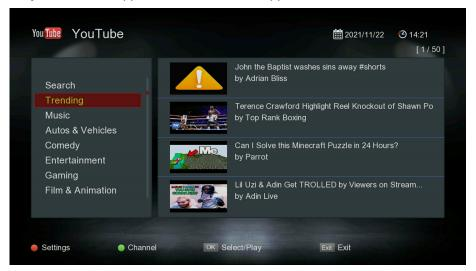
Step 3. Menu -> System -> Software Ugrade -> Online Upgrade -> Select software file -> Select Software & Loader or Software only -> Press OK or the red button to start the software upgrade process



Step 4. Menu -> Applications



Step 5. Menu -> Applications -> YouTube App



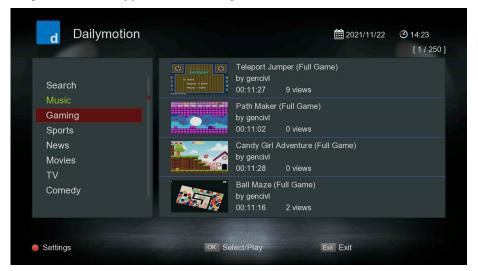
Step 6. Menu -> Applications -> Weather App



Step 7. Menu -> Applications -> Shoutcast



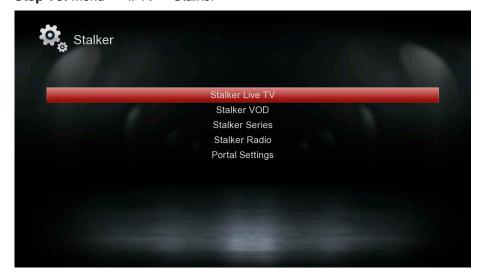
Step 8. Menu -> Applications -> Dailymotion



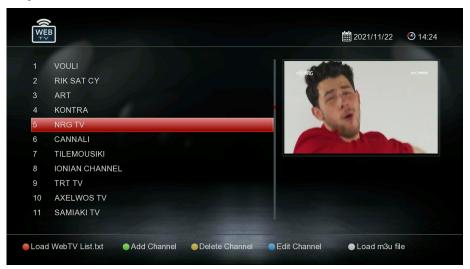
Step 9. Menu -> IPTV



Step 10. Menu -> IPTV -> Stalker



Step 11. Menu -> IPTV -> WebTV



Step 12. Menu -> IPTV -> Xtream



