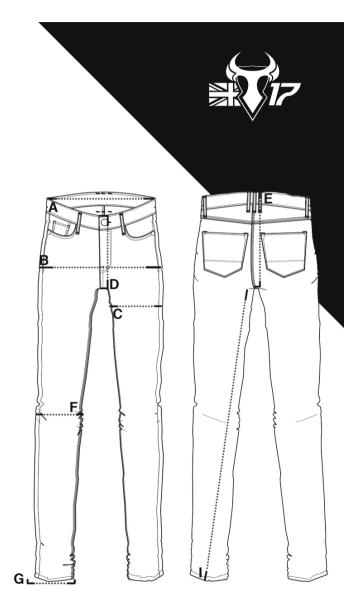
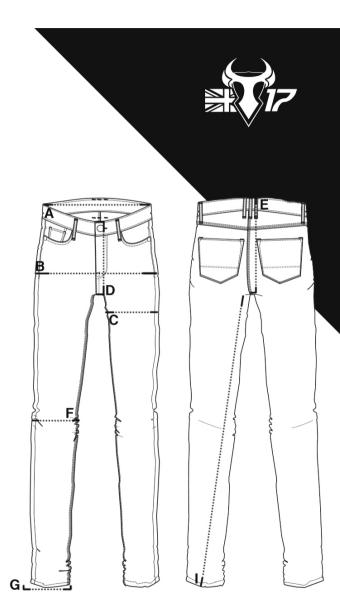
### LADIES SP120 TECH ENVY LEGGINGS CM

	CM									
DESCRIPTION	UK 04	UK 06	UK 08	UK10	UK 12	UK 14	UK 16	UK 18	UK20	UK22
A - WAIST (HALF)	28	30.5	33	35.5	38	40.5	43	45.5	48	50.5
B - HIP	39	41.5	44	46.5	49	51.5	54	56.5	59	61.5
C - THIGH	18.5	19.5	20.5	21.5	22.5	23.5	25	26.5	28	29.5
D - FRONT RISE	15.5	16.5	17.5	18.5	19.5	20.5	21.5	22.5	23.5	24.5
E - BACK RISE	26	27	28	29	30	31	32	33	34	35
F - KNEE	15.5	16.5	17.5	18.5	19.5	20.5	21.5	22.5	23.5	24.5
G - HEM	10.5	11	11.5	12	12.5	13	13.5	14	14.5	15
INNER LEG - SHORT	72	72	72	72	72	72	72	72	72	72
INNER LEG - REGULAR	76	76	76	76	76	76	76	76	76	76
INNER LEG - LONG	81	81	81	81	81	81	81	81	81	81



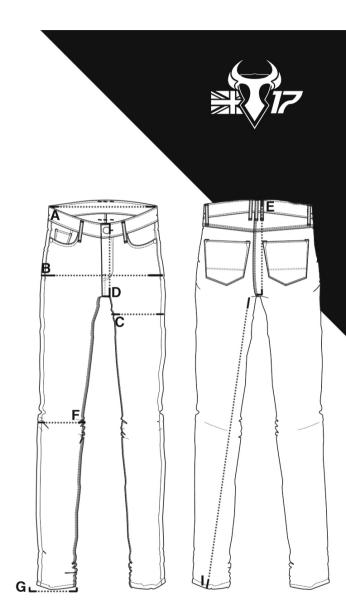
### LADIES SP120 TECH ENVY LEGGINGS INCHES

	INCHES									
DESCRIPTION	UK 04	UK 06	UK 08	UK10	UK 12	UK 14	UK 16	UK 18	UK20	UK22
A - WAIST (HALF)	04-06	06-08	08-10	10-12	12-14	14-16	16-18	18-20	20-22	22
B - HIP	15.4	16.3	17.3	18.3	19.3	20.3	21.3	22.2	23.2	24.2
C - THIGH	7.3	7.7	8.1	8.5	8.9	9.3	9.7	10.1	10.5	10.9
D - FRONT RISE	6.1	6.5	6.9	7.3	7.7	8.1	8.5	8.9	9.3	9.7
E - BACK RISE	10.2	10.6	11	11.4	11.4	12.2	12.6	13	13.4	13.8
F - KNEE	6.1	6.5	6.9	7.3	7.7	8.1	8.5	8.9	9.3	9.7
G - HEM	4.1	4.3	4.5	4.7	4.9	5.1	5.3	5.5	5.7	5.9
INNER LEG - SHORT	29	29	29	29	29	29	29	29	29	29
INNER LEG - REGULAR	31	31	31	31	31	31	31	31	31	31
INNER LEG - LONG	33	33	33	33	33	33	33	33	33	33



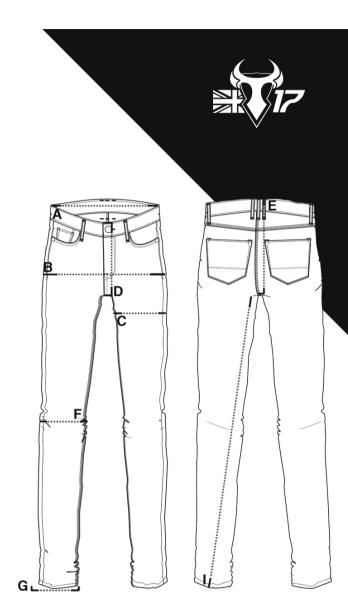
#### LADIES SP120 FURY JEGGINGS CM

	CM									
DESCRIPTION	UK 04	UK 06	UK 08	UK 10	UK 12	UK 14	UK 16	UK18	UK2O	UK22
A - WAIST (HALF)	26.5	29	31.5	34	36.5	39	41.5	44	46.5	49
B - HIP	32.5	35	37.5	40	42.5	45	47.5	50	52.5	55
C - THIGH	22.5	23.5	24.5	25.5	26.5	27.5	28.5	29.5	30.5	31.5
D - FRONT RISE	29	30	31	32	33	34	35	36	37	38
E - BACK RISE	37	38	39	40	41	42	43	44	45	46
F - KNEE	13	14	15	16	17	18	19	20	21	22
G - HEM	11.5	12	12.5	13	13.5	14	14.5	15	15.5	16
INNER LEG - SHORT	74	74	74	74	74	74	74	74	74	74
INNER LEG - REGULAR	79	79	79	79	79	79	79	79	79	79
INNER LEG - LONG	84	84	84	84	84	84	84	84	84	84
<b>,</b>										



### LADIES SP120 FURY JEGGINGS INCHES

	INCHES									
DESCRIPTION	UK 04	UK 06	UK 08	UK 10	UK 12	UK 14	UK 16	UK18	UK2O	UK22
A - WAIST (HALF)	04-06	06-08	08-10	10-12	12-14	14-16	16-18	18-20	20-22	22
B - HIP	12.8	13.8	14.8	15.8	16.8	17.8	18.8	19.8	20.8	21.8
C - THIGH	8.9	9.3	9.7	10.1	10.5	10.9	11.3	11.7	12.1	12.5
D - FRONT RISE	11.4	11.8	12.2	12.6	13	13.4	13.8	14.2	14.6	15
E - BACK RISE	14.6	15	15.4	15.8	16.2	16.6	17	17.4	17.8	18.2
F - KNEE	5.1	5.5	5.9	6.3	6.7	7.1	7.5	7.9	8.3	8.7
G - HEM	4.5	4.9	5.3	5.7	6.1	6.5	6.9	7.3	7.7	8.1
INNER LEG - SHORT	29	29	29	29	29	29	29	29	29	29
INNER LEG - REGULAR	31	31	31	31	31	31	31	31	31	31
INNER LEG - LONG	33	33	33	33	33	33	33	33	33	33



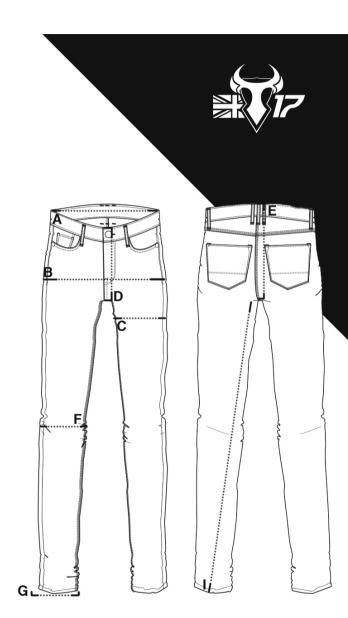
#### LADIES SP120 SR6 SLIM CM

	CM									
DESCRIPTION	UK 04	UK 06	UK 08	UK 10	UK12	UK14	UK 16	UK 18	UK20	UK22
A - WAIST (HALF)	30.5	33	35.5	38	40.5	43	45.5	48	50.5	53
B - HIP	37.5	40	42.5	45	47.5	50	52.5	55	57.5	60
C - THIGH	20	21	22	23	24	25	26	27	28	29
D - FRONT RISE	21.5	22	22.5	23	23.5	24	24.5	25	25.5	26
E - BACK RISE	38.5	39	39.5	40	40.5	41	41.5	42	42.5	43
F - KNEE	15.5	16	16.5	17	17.5	18	18.5	19	19.5	20
G - HEM	14	14.5	15	15.5	16	16.5	17	17.5	18	18.5
INNER LEG - SHORT	73	73	73	73	73	73	73	73	73	73
INNER LEG - REGULAR	78	78	78	78	78	78	78	78	78	78
INNER LEG - LONG	83	83	83	83	83	83	83	83	83	83



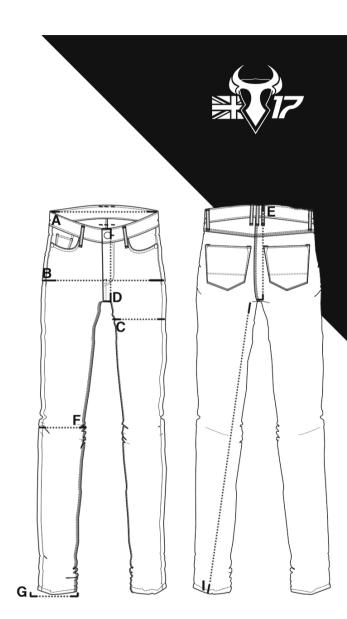
#### LADIES SP120 SR6 SLIM INCHES

	INCHES									
DESCRIPTION	UK 04	UK 06	UK 08	UK 10	UK12	UK14	UK 16	UK 18	UK20	UK22
A - WAIST (HALF)	04-06	06-08	08-10	10-12	12-14	14-16	16-18	18-20	20-22	22
B - HIP	14.8	15.7	16.6	17.5	18.4	19.3	20.2	21.1	22	22.9
C - THIGH	7.9	8.3	8.7	9.1	9.5	9.9	10.3	10.7	11.1	11.5
D - FRONT RISE	8.5	8.7	8.9	9.1	9.3	9.5	9.7	9.9	10.1	10.3
E - BACK RISE	15.2	15.4	15.6	15.8	16	16.2	16.4	16.6	16.8	17
F - KNEE	6.1	6.5	6.9	7.3	7.7	8.1	8.5	8.9	9.3	9.7
G - HEM	5.5	5.7	5.9	6.1	6.3	6.5	6.7	6.9	7.1	7.3
INNER LEG - SHORT	29	29	29	29	29	29	29	29	29	29
INNER LEG - REGULAR	31	31	31	31	31	31	31	31	31	31
INNER LEG - LONG	33	33	33	33	33	33	33	33	33	33



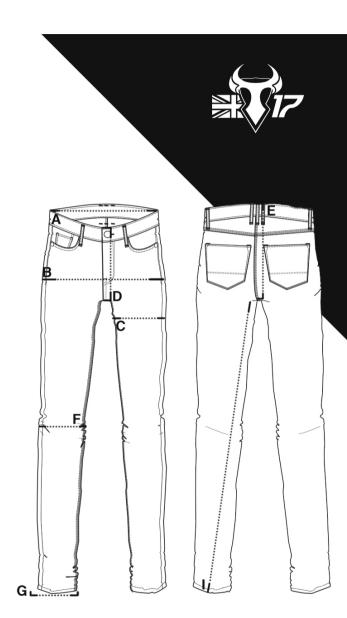
#### LADIES SP120 SR6 STRAIGHT CM

	CM									
DESCRIPTION	UK 04	UK 06	UK 08	UK10	UK 12	UK 14	UK 16	UK 18	UK20	UK22
A - WAIST (HALF)	30.5	33	35.5	38	40.5	43	45.5	48	50.5	53
B - HIP	37.5	40	42.5	45	47.5	50	52.5	55	57.5	60
C - THIGH	22	23	24	25	26	27	28	29	30	31
D - FRONT RISE	21.5	22	22.5	23	23.5	24	24.5	25	25.5	26
E - BACK RISE	38.5	39	39.5	40	40.5	41	41.5	42	42.5	43
F - KNEE	17.5	18	18.5	19	19.5	20	20.5	21	21.5	22
G - HEM	16	16.5	17	17.5	18	18.5	19	19.5	20	20.5
INNER LEG - SHORT	74	74	74	74	74	74	74	74	74	74
INNER LEG - REGULAR	79	79	79	79	79	79	79	79	79	79
INNER LEG - LONG	84	84	84	84	84	84	84	84	84	84



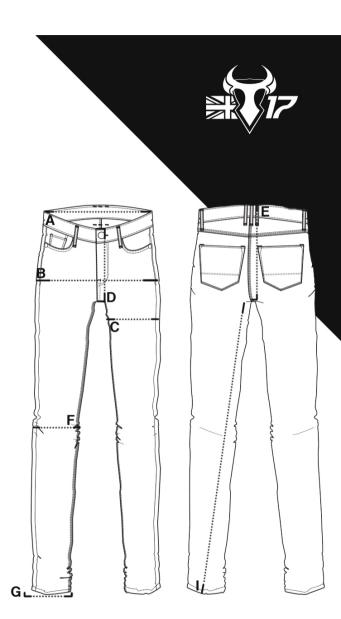
#### LADIES SP120 SR6 STRAIGHT INCHES

	INCHES									
DESCRIPTION	UK 04	UK 06	UK 08	UK10	UK 12	UK 14	UK 16	UK 18	UK20	UK22
A - WAIST (HALF)	04-06	06-08	08-10	10-12	12-14	14-16	16-18	18-20	20-22	22
B - HIP	14.8	15.7	16.6	17.5	18.4	19.3	20.2	21.1	22	22.9
C - THIGH	8.6	9	9.4	9.8	10.2	10.6	11	11.4	11.8	12.2
D - FRONT RISE	8.5	8.7	8.9	9.1	9.3	9.5	9.7	9.9	10.1	10.3
E - BACK RISE	15.2	15.4	15.6	15.8	16	16.2	16.4	16.6	16.8	17
F - KNEE	6.9	7.1	7.3	7.5	7.7	7.9	8.1	8.3	8.5	8.7
G - HEM	6.3	6.5	6.7	6.9	7.1	7.3	7.5	7.7	7.9	8.1
INNER LEG - SHORT	29	29	29	29	29	29	29	29	29	29
INNER LEG - REGULAR	31	31	31	31	31	31	31	31	31	31
INNER LEG - LONG	33	33	33	33	33	33	33	33	33	33



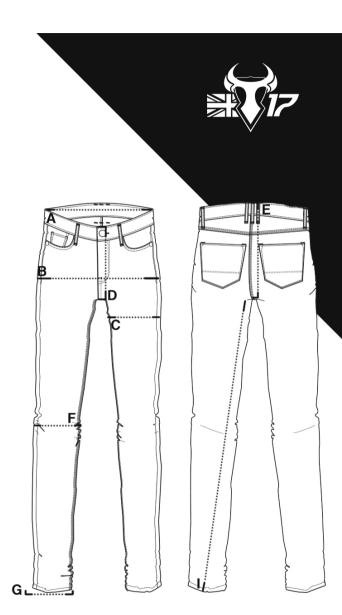
#### LADIES SP120 SR6 EASY CM

	CM									
DESCRIPTION	UK 04	UK 06	UK 08	UK 10	UK12	UK 14	UK 16	UK 18	UK20	UK22
A - WAIST (HALF)	30	32.5	35	37.5	40	42.5	45	47.5	50	52.5
B - HIP	40.5	43	45.5	48	50.5	53	55.5	58	60.5	63
C - THIGH	20.5	21.5	22.5	23.5	24.5	25.5	26.5	27.5	28.5	29.5
D - FRONT RISE	22.5	23	23.5	24	24.5	25	25.5	26	26.5	27
E - BACK RISE	39.5	40	40.5	41	41.5	42	42.5	43	43.5	44
F - KNEE	18	18.5	19	19.5	20	20.5	21	21.5	22	22.5
G - HEM	16.5	17	17.5	18	18.5	19	19.5	20	20.5	20.5
INNER LEG - SHORT	74	74	74	74	74	74	74	74	74	74
INNER LEG - REGULAR	79	79	79	79	79	79	79	79	79	79
INNER LEG - LONG	84	84	84	84	84	84	84	84	84	84



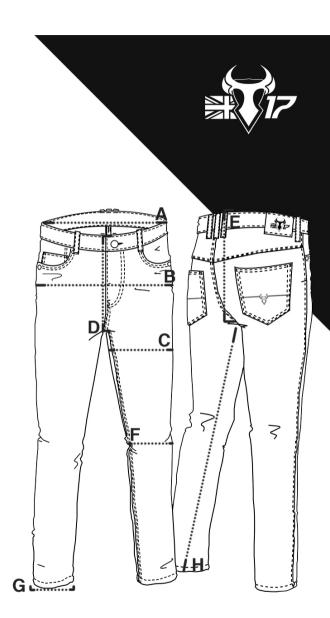
#### LADIES SP120 SR6 EASY INCHES

	INCHES									
DESCRIPTION	UK 04	UK 06	UK 08	UK 10	UK12	UK 14	UK 16	UK 18	UK20	UK22
A - WAIST (HALF)	04-06	06-08	08-10	10-12	12-14	14-16	16-18	18-20	20-22	22
B - HIP	15.9	16.9	17.9	18.9	19.9	20.9	21.9	22.9	23.9	24.9
C - THIGH	8	8.5	9	9.5	10	10.5	11	11.5	12	12.5
D - FRONT RISE	8.6	9	9.4	9.8	10.2	10.6	11	11.4	11.8	12.2
E - BACK RISE	15.5	15.7	15.9	16.1	16.3	16.5	16.7	16.9	17.1	17.3
F - KNEE	7	7.2	7.4	7.6	7.8	8	8.2	8.4	8.6	8.8
G - HEM	6.5	6.7	6.9	7.1	7.3	7.5	7.7	7.9	8.1	8.3
INNER LEG - SHORT	29	29	29	29	29	29	29	29	29	29
INNER LEG - REGULAR	31	31	31	31	31	31	31	31	31	31
INNER LEG - LONG	33	33	33	33	33	33	33	33	33	33



#### MENS SP120 SR6 SLIM RANGE CM

CM						-		
28	30	32	34	36	38			
37	39.5	42	44.5	47	49.5			
47	49.5	52	54.5	57	59.5			
28.4	29.6	30.8	32	33.2	34.4			
27	27.5	28	28.5	29	29.5			
39.5	40	40.5	41	41.5	42			
17.4	18.6	19.8	21	22.2	23.4			
15	16	17	18	19	20			
77	77	77	77	77	77			
82	82	82	82	82	82			
87	87	87	87	87	87			
	28 37 47 28.4 27 39.5 17.4 15 77 82	28 30   37 39.5   47 49.5   28.4 29.6   27 27.5   39.5 40   17.4 18.6   15 16   77 77   82 82	28 30 32   37 39.5 42   47 49.5 52   28.4 29.6 30.8   27 27.5 28   39.5 40 40.5   17.4 18.6 19.8   15 16 17   77 77 77   82 82 82	28 30 32 34   37 39.5 42 44.5   47 49.5 52 54.5   28.4 29.6 30.8 32   27 27.5 28 28.5   39.5 40 40.5 41   17.4 18.6 19.8 21   15 16 17 18   77 77 77 77   82 82 82 82	28 30 32 34 36   37 39.5 42 44.5 47   47 49.5 52 54.5 57   28.4 29.6 30.8 32 33.2   27 27.5 28 28.5 29   39.5 40 40.5 41 41.5   17.4 18.6 19.8 21 22.2   15 16 17 18 19   77 77 77 77 77   82 82 82 82 82	28 30 32 34 36 38   37 39.5 42 44.5 47 49.5   47 49.5 52 54.5 57 59.5   28.4 29.6 30.8 32 33.2 34.4   27 27.5 28 28.5 29 29.5   39.5 40 40.5 41 41.5 42   17.4 18.6 19.8 21 22.2 23.4   15 16 17 18 19 20   77 77 77 77 77 77   82 82 82 82 82 82	28 30 32 34 36 38   37 39.5 42 44.5 47 49.5   47 49.5 52 54.5 57 59.5   28.4 29.6 30.8 32 33.2 34.4   27 27.5 28 28.5 29 29.5   39.5 40 40.5 41 41.5 42   17.4 18.6 19.8 21 22.2 23.4   15 16 17 18 19 20   77 77 77 77 77 77   82 82 82 82 82 82	$\begin{array}{ c c c c c c c c c c c c c c c c c c c$



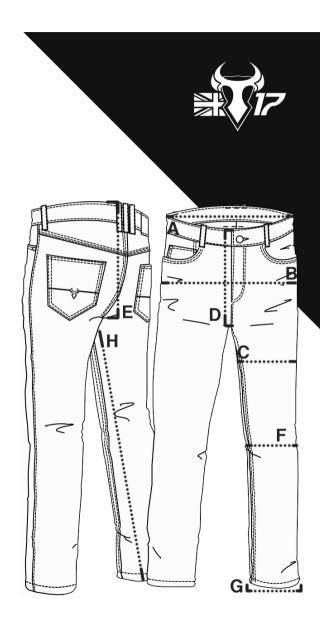
#### **MENS SP120 SR6 SLIM RANGE INCHES**

	INCHES							
DESCRIPTION	28	30	32	34	36	38		
A - WAIST (HALF)	28-30	30-32	32-34	34-36	36-38	38-40		
B - HIP	18.5	19.5	20.5	21.5	22.5	23.5		
C - THIGH	11.2	11.7	12.2	12.7	13.2	13.7		
D - FRONT RISE	10.6	10.8	11	11.2	11.4	11.6		
E - BACK RISE	15.5	15.7	15.9	16.1	16.3	16.5		
F - KNEE	6.6	7.3	8	8.7	9.4	10.1		
G - HEM	5.9	6.3	6.7	7.1	7.5	7.9		
INNER LEG - SHORT	30	30	30	30	30	30		
INNER LEG - REGULAR	32	32	32	32	32	32		
INNER LEG - LONG	34	34	34	34	34	34		



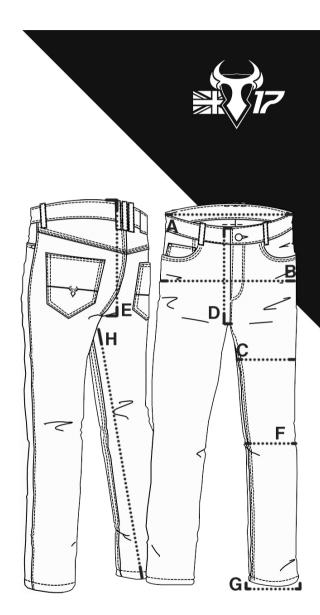
#### MENS SP120 SR6 STRAIGHT RANGE CM

DESCRIPTION	30	32	34	36	38	40	42	44
	 		-					
A - WAIST (HALF)	40.5	43	45.5	48	50.5	53	55.5	58
B - HIP	50.5	53	55.5	58	60.5	63	65.5	68
C - THIGH	30.6	31.8	33	34.2	35.4	36.6	37.8	39
D - FRONT RISE	29	29.5	30	30.5	31	31.5	32	32.5
E - BACK RISE	40.5	41	41.5	42	42.5	43	43.5	44
F - KNEE	21	22	23	24	25	26	27	28
G - HEM	18	19	20	21	22	23	24	25
INNER LEG - SHORT	77	77	77	77	77	77	77	77
INNER LEG - REGULAR	82	82	82	82	82	82	82	82
INNER LEG - LONG	87	87	87	87	87	87	87	87
INNER LEG - XLONG	92	92	92	92	92	92	92	92



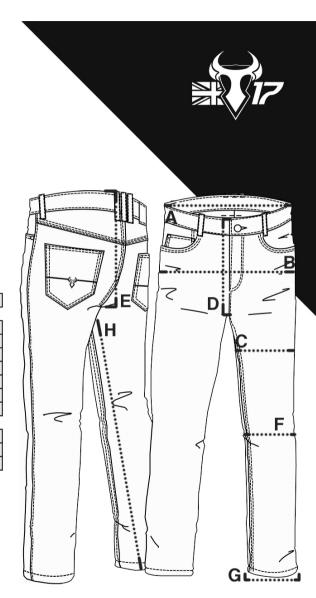
#### MENS SP120 SR6 STRAIGHT RANGE CM

DESCRIPTION	30	32	34	36	38	40	42	44
A - WAIST (HALF)	30-32	32-34	34-36	36-38	38-40	40-42	42-44	44-46
B - HIP	19.9	20.9	21.9	22.9	23.9	24.9	25.9	26.9
C - THIGH	12	12.5	13	13.5	14	14.5	15	15.5
D - FRONT RISE	11.4	11.6	11.8	12	12.2	12.4	12.6	12.8
E - BACK RISE	15.9	16.1	16.3	16.5	16.7	16.9	17.1	17.3
F - KNEE	8.3	8.7	9.1	9.5	9.9	10.3	10.7	11.1
G - HEM	7	7.4	7.8	8.2	8.6	9	9.4	9.8
INNER LEG - SHORT	30	30	30	30	30	30	30	30
INNER LEG - REGULAR	32	32	32	32	32	32	32	32
INNER LEG - LONG	34	34	34	34	34	34	34	34
INNER LEG - XLONG	36	36	36	36	36	36	36	36



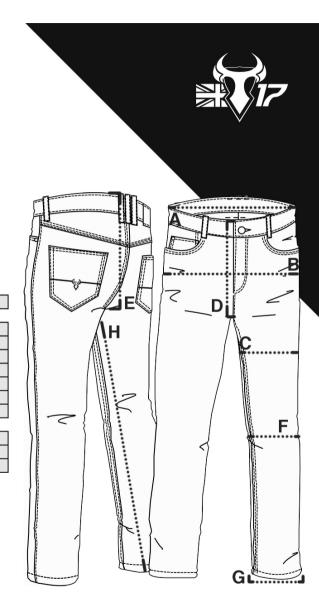
#### MENS SP120 SR6 EASY RANGE CM

	CM													
DESCRIPTION		30	32	34	36	38	40	42	44	46	48	50	52	54
A - WAIST (HALF)		40.5	43	45.5	48	50.5	53	55.5	58	60.5	63	65.5	68	70.5
B - HIP		51.5	54	56.5	59	61.5	64	66.5	69	71.5	74	76.5	79	81.5
C - THIGH		32	33	34	35	36	37	38	39	40	41	42	43	44
D - FRONT RISE		31.5	32	32.5	33	33.5	34	34.5	35	35.5	36	36.5	37	37.5
E - BACK RISE		42	42.5	43	43.5	44	44.5	45	45.5	46	46.5	47	47.5	48
F - KNEE		23.1	24.3	25.5	26.7	27.9	29.1	30.3	31.5	32.7	33.9	35.1	36.3	37.5
G - HEM		19	20	21	22	23	24	25	26	27	28	29	30	31
INNER LEG - SHORT		77	77	77	77	77	77	77	77	77	77	77	77	77
INNER LEG - REGULAR		82	82	82	82	82	82	82	82	82	82	82	82	82
INNER LEG - LONG		87	87	87	87	87	87	87	87	87	87	87	87	87



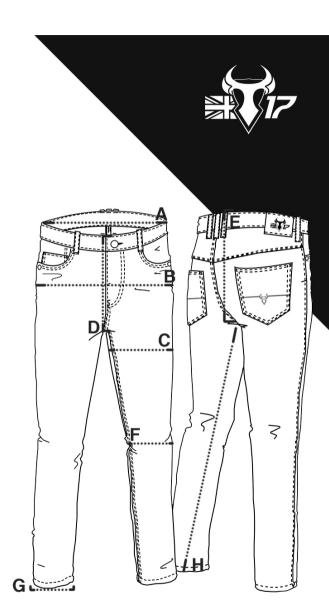
#### **MENS SP120 SR6 EASY RANGE INCHES**

	INCHES													
DESCRIPTION		30	32	34	36	38	40	42	44	46	48	50	52	54
A - WAIST (HALF)		30-32	32-34	34-36	36-38	38-40	40-42	42-44	44-46	46-48	48-50	50-52	52-54	54-56
B - HIP		20.3	21.3	22.3	23.3	24.3	25.3	26.3	27.3	28.3	29.3	30.3	31.3	32.3
C - THIGH		12.6	13	13.4	13.8	14.2	14.6	15	15.4	15.8	16.2	16.6	17	17.4
D - FRONT RISE		12.4	12.6	12.8	13	13.2	13.4	13.6	13.8	14	14.2	14.4	14.6	14.8
E - BACK RISE		16.5	16.7	16.9	17.1	17.3	17.5	17.7	17.9	18.1	18.3	18.5	18.7	18.9
F - KNEE		9.2	9.6	10	10.4	10.8	11.2	11.6	12	12.4	12.8	13.2	13.6	13.7
G - HEM		7.5	7.9	8.3	8.7	9.1	9.5	9.9	10.3	10.7	11.1	11.5	11.9	12.3
INNER LEG - SHORT		30	30	30	30	30	30	30	30	30	30	30	30	30
INNER LEG - REGULAR		32	32	32	32	32	32	32	32	32	32	32	32	32
INNER LEG - LONG		34	34	34	34	34	34	34	34	34	34	34	34	34



#### **MENS SP120 LITE SLIM RANGE CM**

CM								
28	30	32	34	36	38			
36	38.5	41	43.5	46	48.5			
46	48.5	51	53.5	56	58.5			
28	29	30	31	32	33			
27.5	28	28.5	29	29.5	30			
39.5	40	40.5	41	41.5	42			
19	20	21	22	23	24			
17	17.5	18	18.5	19	19.5			
77	77	77	77	77	77			
82	82	82	82	82	82			
87	87	87	87	87	87			
	28 36 46 28 27.5 39.5 19 17 77 82	28 30   36 38.5   46 48.5   28 29   27.5 28   39.5 40   19 20   17 17.5   77 77   82 82	28 30 32   36 38.5 41   46 48.5 51   28 29 30   27.5 28 28.5   39.5 40 40.5   19 20 21   17 17.5 18   77 77 77   82 82 82	28 30 32 34   36 38.5 41 43.5   46 48.5 51 53.5   28 29 30 31   27.5 28 28.5 29   39.5 40 40.5 41   19 20 21 22   17 17.5 18 18.5   77 77 77 77   82 82 82 82	28 30 32 34 36   36 38.5 41 43.5 46   46 48.5 51 53.5 56   28 29 30 31 32   27.5 28 28.5 29 29.5   39.5 40 40.5 41 41.5   19 20 21 22 23   17 17.5 18 18.5 19   77 77 77 77 77   82 82 82 82 82	28 30 32 34 36 38   36 38.5 41 43.5 46 48.5   46 48.5 51 53.5 56 58.5   28 29 30 31 32 33   27.5 28 28.5 29 29.5 30   39.5 40 40.5 41 41.5 42   19 20 21 22 23 24   17 17.5 18 18.5 19 19.5   77 77 77 77 77 77   82 82 82 82 82 82 82	$\begin{array}{ c c c c c c c c c c c c c c c c c c c$	$\begin{array}{ c c c c c c c c c c c c c c c c c c c$



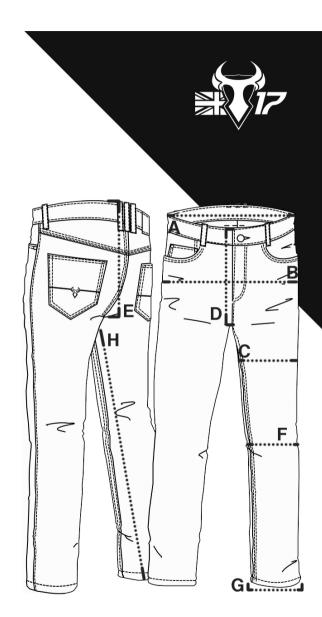
#### **MENS SP120 LITE SLIM RANGE INCHES**

	INCHES						-	
DESCRIPTION	28	30	32	34	36	38		
	00.00	00.00	00.04	04.00	00.00	00.40		
A - WAIST (HALF)	28-30	30-32	32-34	34-36	36-38	38-40		
B - HIP	18.1	19.1	20.1	21.1	22.1	23.1		
C - THIGH	11	11.4	11.8	12.2	12.6	13		
D - FRONT RISE	10.8	11	11.2	11.4	11.6	11.8		
E - BACK RISE	15.5	15.7	15.9	16.1	16.3	16.5		
F - KNEE	7.4	7.8	8.2	8.6	9	9.4		
G - HEM	6.7	6.9	7.1	7.3	7.5	7.7		
	20	20	20	20	20	20		
INNER LEG - SHORT	30	30	30	30	30	30		
INNER LEG - REGULAR	32	32	32	32	32	32		
INNER LEG - LONG	34	34	34	34	34	34		



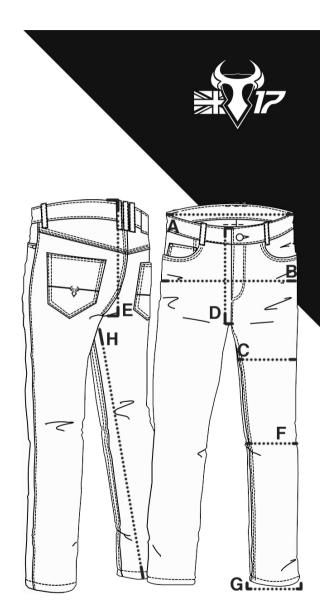
#### **MENS SP120 LITE STRAIGHT RANGE CM**

	CM								
DESCRIPTION		30	32	34	36	38	40	42	44
A - WAIST (HALF)		39.5	42	44.5	47	49.5	52	54.5	57
B - HIP		49.5	52	54.5	57	59.5	62	64.5	67
C - THIGH		30	31	32	33	34	35	36	37
D - FRONT RISE		29	29.5	30	30.5	31	31.5	32	32.5
E - BACK RISE		41	41.5	42	42.5	43	43.5	44	44.5
F - KNEE	1	21.5	22.5	23.5	24.5	25.5	26.5	27.5	28.5
G - HEM		19	19.5	20	20.5	21	21.5	22	22.5
INNER LEG - SHORT		77	77	77	77	77	77	77	77
INNER LEG - REGULAR	1	82	82	82	82	82	82	82	82
INNER LEG - LONG		87	87	87	87	87	87	87	87
INNER LEG - XLONG		92	92	92	92	92	92	92	92



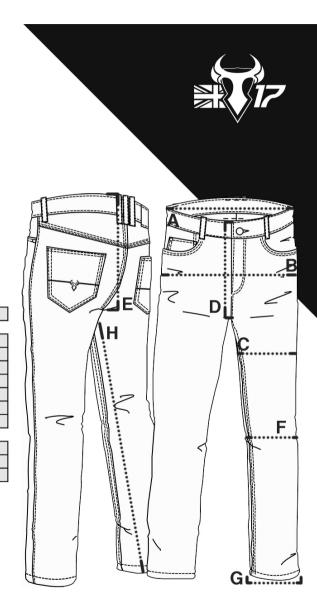
#### **MENS SP120 LITE STRAIGHT RANGE INCHES**

	INCHES								
DESCRIPTION		30	32	34	36	38	40	42	44
A - WAIST (HALF)		30-32	32-34	34-36	36-38	38-40	40-42	42-44	44-46
B - HIP		19.5	20.5	21.5	22.5	23.5	24.5	25.5	26.5
C - THIGH		11.8	12.2	12.6	13	13.4	13.8	14.2	14.6
D - FRONT RISE		11.4	11.6	11.8	12	12.2	12.4	12.6	12.8
E - BACK RISE		16.1	16.3	16.5	16.7	16.9	17.1	17.3	17.5
F - KNEE		8.5	8.9	9.3	9.7	10.1	10.5	10.9	11.3
G - HEM		7.4	7.7	8.1	8.5	8.9	9.3	9.7	10.1
INNER LEG - SHORT		30	30	30	30	30	30	30	30
INNER LEG - REGULAR		32	32	32	32	32	32	32	32
INNER LEG - LONG		34	34	34	34	34	34	34	34
INNER LEG - XLONG		36	36	36	36	36	36	36	36



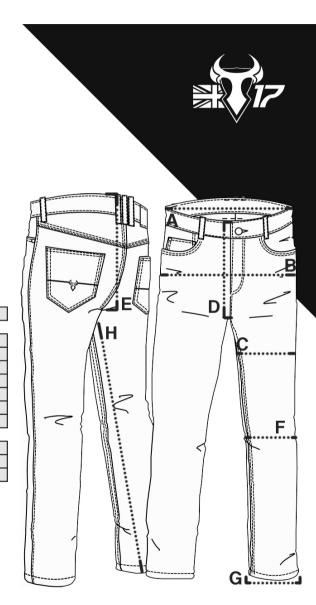
#### **MENS SP120 LITE EASY RANGE CM**

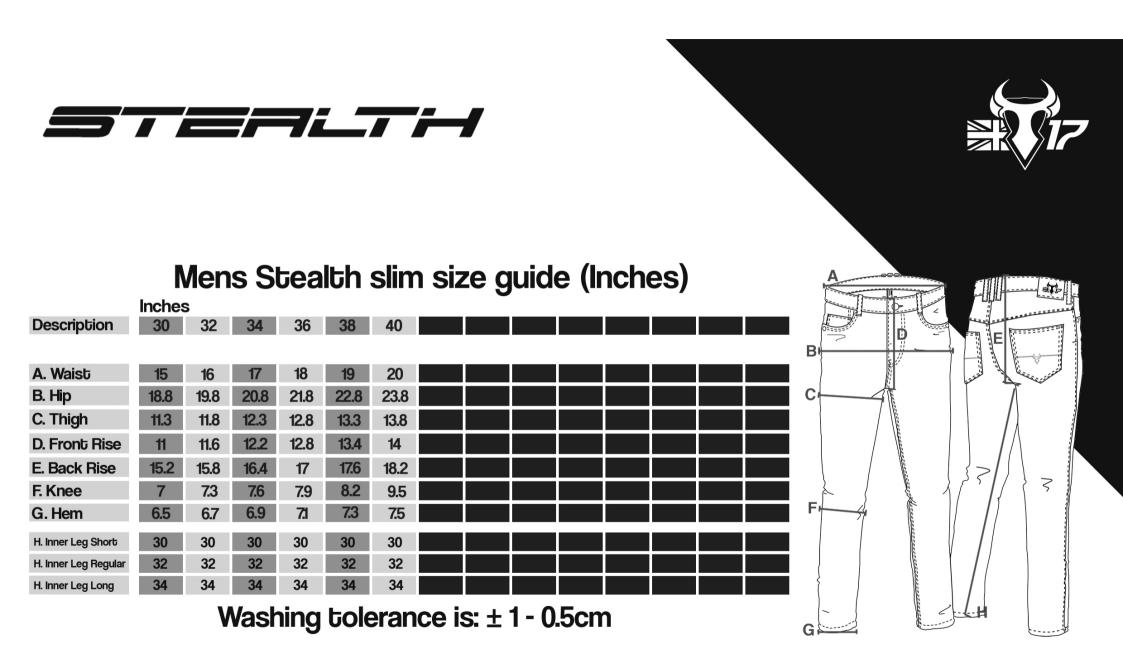
	CM													
DESCRIPTION		30	32	34	36	38	40	42	44	46	48	50	52	54
A - WAIST (HALF)		40.5	43	45.5	47	49.5	52	54.5	57	59.5	62	64.5	67	69.5
B - HIP		50.5	53	55.5	58	60.5	63	65.5	68	70.5	73	75.5	78	80.5
C - THIGH		32	33	34	35	36	37	38	39	40	41	42	43	44
D - FRONT RISE		30	30.5	31	31.5	32	32.5	33	33.5	34	34.5	35	35.5	36
E - BACK RISE		42	42.5	43	43.5	44	44.5	45	45.5	46	46.5	47	47.5	48
F - KNEE		22.5	23.5	24.5	25.5	26.5	27.5	28.5	29.5	30.5	31.5	32.5	33.5	34.5
G - HEM		19.5	20	20.5	21	21.5	22	22.5	23	23.5	24	24.5	24.5	24.5
INNER LEG - SHORT		77	77	77	77	77	77	77	77	77	77	77	77	77
INNER LEG - REGULAR		82	82	82	82	82	82	82	82	82	82	82	82	82
INNER LEG - LONG		87	87	87	87	87	87	87	87	87	87	87	87	87



#### **MENS SP120 LITE EASY RANGE INCHES**

	INCHES													
DESCRIPTION		30	32	34	36	38	40	42	44	46	48	50	52	54
A - WAIST (HALF)		30-32	32-34	34-36	36-38	38-40	40-42	42-44	44-46	46-48	48-50	50-52	52-54	54-56
B - HIP		19.9	20.9	21.9	22.9	23.9	24.9	25.9	26.9	27.9	28.9	29.9	30.9	31.9
C - THIGH		12.6	13	13.4	13.8	14.2	14.6	15	15.4	15.8	16.2	16.6	17	17.4
D - FRONT RISE		11.8	12	12.2	12.4	12.6	12.8	13	13.2	13.4	13.6	13.8	14	14.2
E - BACK RISE		16.5	16.7	16.9	17.1	17.3	17.5	17.7	17.9	18.1	18.3	18.5	18.7	18.9
F - KNEE		8.9	9.3	9.7	10.1	10.5	10.9	11.3	11.7	12.1	12.5	12.9	13.3	13.7
G - HEM		7.7	8.1	8.5	8.9	9.3	9.7	10.1	10.5	10.9	11.3	11.7	11.7	11.7
INNER LEG - SHORT		30	30	30	30	30	30	30	30	30	30	30	30	30
INNER LEG - REGULAR		32	32	32	32	32	32	32	32	32	32	32	32	32
INNER LEG - LONG		34	34	34	34	34	34	34	34	34	34	34	34	34





#### **Children's Size Guide**

	Inches		
Description	7-8 Yr	9-10 Yr	11-12 Yr
A. Waist	12.0	13.2	14.4
B. Hip	15.0	16.2	17.5
C. Thigh	9.3	10:1	10.4
D. Front Rise	8.5	9.4	11.0
E. Back Rise	10.8	11.9	13.0
F. Knee	6.5	7.0	7.6
G. Hem	5.9	6.2	6.5
H. Outer Leg	29.9	33.0	35.9
I. Inner Leg	21.0	24.0	25.5

CM		
7-8 Yr	9-10 Yr	11-12 Yr
30.5	33.5	36.5
38.0	41.2	44.4
23.5	25.7	26.3
21.5	23.9	27.9
27.5	30.3	33:1
16.5	17.9	19.3
15.0	15.8	16.6
76.0	83.9	91.3
53.5	61.0	65.0

Washing tolerance is: ± 1 - 0.5cm

