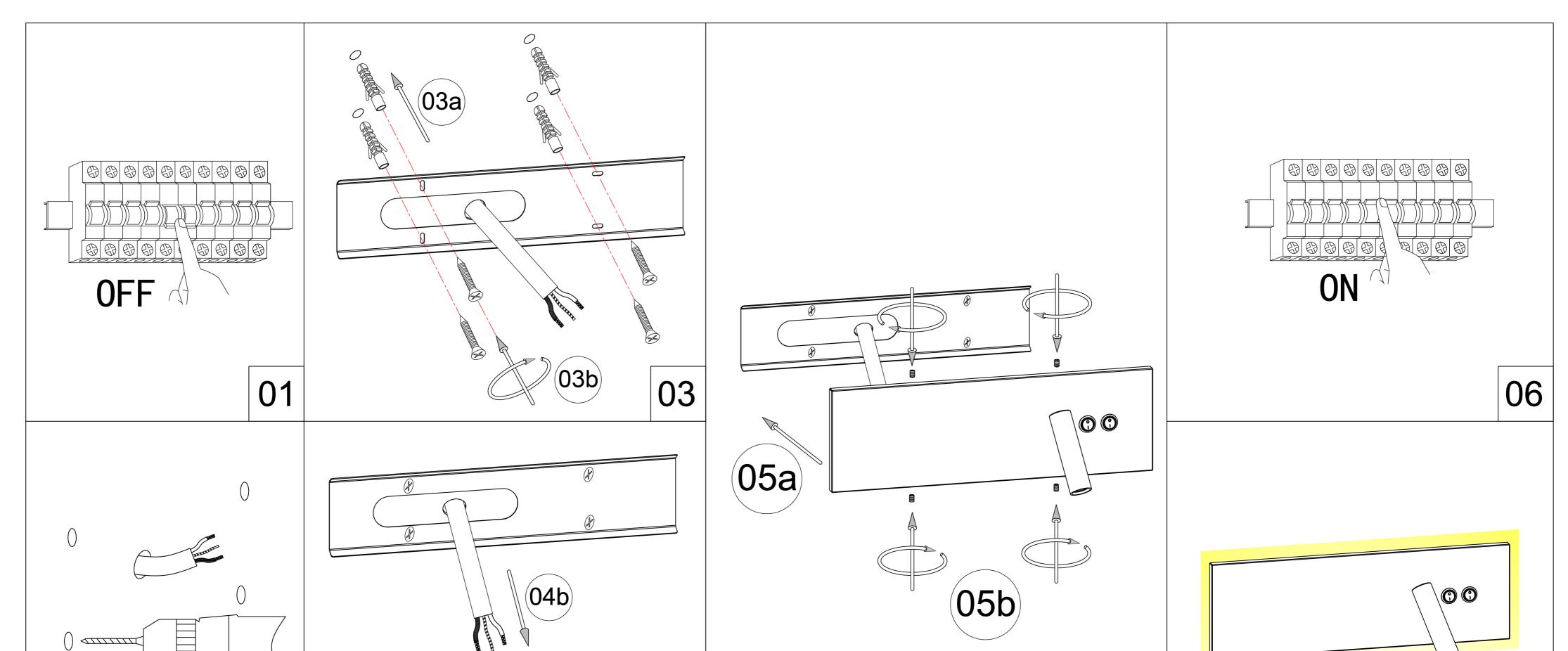

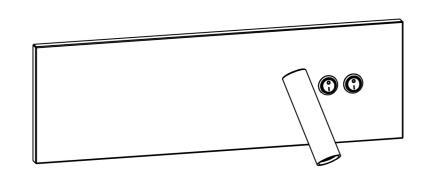
LIGHTINOVA cora reading LAMP with Night Lighting -manual

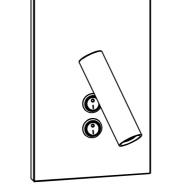




01.SWITCH OFF MAIN 02.MAKE HOLE PATTERN 03.INSTALL THE BASE PLATE 04.CONNECT LAMP TO THE MAIN 05.DRIVE IN THE SCREWS UNTILL TIGHT 06.SWITCH ON THE MAIN AND LIGHT ON

Lamp:CREE XPE LED/SMD-2835 LED Color: 6000/4000/3000K Color rendering: Ra80 Input: 220V-240V AC Current: Constant 700mA/150mA Frequency: 50/60Hz Watt: 3W+4W Life span: 20,000hrs Operating temp: -20°C-+40°C Indoor use only IP20 Dimmable: NO





Í

F

L440×W140×H90(mm) LED-3+4W L440×W140×H90(mm) LED-3+4W

> Cautions: a.Installed by qualified electrician b.Use only power-supply supplied by manufacturer for products guarantee