


ELECTRIC FIREPLACES

DEEP • EXTRA TALL • EXTRA SLIM













The Remii NEW Extra Slim is available in four sizes, so you'll find a unit that is perfect for any space in your home, business or commercial space.

Boasting our FIRE & ICE® Flame presentation with three color LED light strips allowing for multi-color flame options. With just a click of the included remote control, choose from blue, rose, violet, yellow or orange colored flames. The Extra Slim model comes standard with Canyon Brown and Ocean Blue fireglass media. Additional media options available for purchase, please see back page for more details.

KEY FEATURES: Extra Slim



Heater & Fan



Rated for indoor & outdoor use including bathrooms



Perfect for zone heating.

Approx. 500 sq. ft 4800 R Approx. 500 sq. ft. 4800 BTUs



Hard-wire ready Thermostat hard-wire ready


Very thin - only 4" in depth



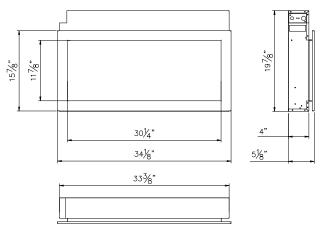
FIRE & ICE® Flame presentation. Three light strips allow for yellow, orange, blue, violet & rose colored flames

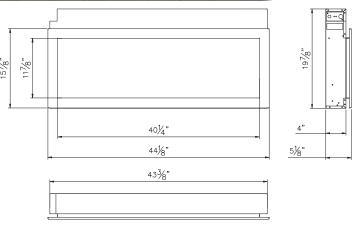


	102735-XS	102745-XS	102755-XS	102765-XS	
Volts	120 AC	120 AC	120 AC	120 AC	
	60 Hz	60 Hz	60 Hz	60 Hz	
Watts	1500 max	1500 max	1500 max	1500 max	
No Heater	25 watts	25 watts	25 watts	25 watts	
Motor Heater	19 watts	19 watts	19 watts	19 watts	
Appliance Width Appliance Height	34-1/8" 19-7/8"	44-1/8" 19-7/8"	54-1/8" 19-7/8"	59-1/8" 19-7/8"	
Appliance Depth	4"	4"	4"	4"	
Gross Weight	46.3 lbs.	62 lbs.	86 lbs.	108 lbs.	
Plug Location	Left Side	Left Side	Left Side	Left Side	
Cord Length	70-7/8"	70-7/8"	70-7/8"	70-7/8"	
Rough Wall Opening	34" x 20-3/8"	44" x 20-3/8"	54" x 20-3/8"	64" x 20-3/8"	
BTU	4800	4800	4800	4800	



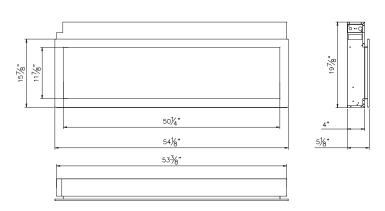








102735-XS

102755-XS






102745-XS



102765-XS













The Remii Deep Series of built-in electric fireplaces have been designed to give you the maximum in flexibility in selecting a unit that perfectly suits your needs.

Our stylish electric fireplace will be a focal point in any room, indoor or outdoor. The Deep Series gives you a 12" depth and multiple length options, as well as giving you the ability to install your fireplace with your choice of finishing material built right to the glass for a "clean face" design or using the provided black metal surround. Your choice – your design!

Featuring the vibrant Fire & Ice® flame set, with just a click of your remote you can easily change the flame colour from blue to purple to violet to orange or yellow. Additional media options available for purchase, please see back page for more details.

KEY FEATURES: Deep



FIRE & ICE® Flame presentation. Three light strips allow for yellow, orange, blue, violet & rose colored flames



Heater & Fan Flame operates with or without heat



Perfect for zone heating. Perfect for zone nearing.

Approx. 500 sq. ft. 4800 BTUs



Hard-wire ready Thermostat hard-wire ready



Illuminate decorative media like never before with ambient canopy lighting in 13 colors



Deep 12" comes with with Canyon Brown and Ocean Blue fireglass media, and black steel surround that can be installed if preferred

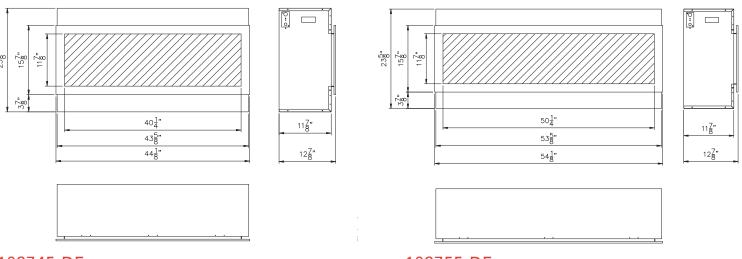


	102745-DE	102755-DE	102765-DE
Volts	120 AC	120 AC	120 AC
	60 Hz	60 Hz	60 Hz
Watts	1500 max	1500 max	1500 max
No Heater	25 watts	25 watts	25 watts
Motor Heater	19 watts	19 watts	19 watts
Appliance Width Appliance Height	44-1/8" 23-5/8"	54-1/8" 23-5/8"	64-1/8" 23-5/8"
Appliance Depth	11-7/8"	11-7/8"	11-7/8"
Gross Weight	103.6 lbs.	121 lbs.	143 lbs.
Plug Location	Left Side	Left Side	Left Side
Cord Length	70-7/8"	70-7/8"	70-7/8"
Rough Wall Opening	45" x 25"	55" x 25"	65" x 25"
BTU	4800	4800	4800

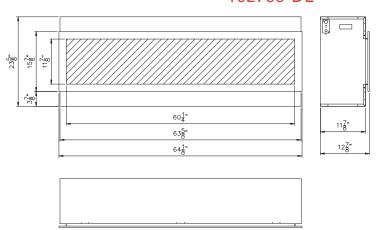


Additional media options available for purchase including life like log sets, please see back page for more details.





102745-DE 102755-DE







102765-DE









Featuring an Extra Tall viewing area that is 18" in height! That is 6" taller than our other Panorama models. It has a deep media tray and comes standard with Canyon Brown and Ocean Blue fireglass media. Additional media options available for purchase, please see back page for more details.

Built with Amantii's FIRE & ICE® Flame presentation made of three color LED light strips allowing for multi-color flame options. With just a click of the included remote control, choose from blue, rose, violet, yellow or orange colored flames.

KEY FEATURES: Extra Tall



Heater & Fan



Rated for indoor & outdoor use including bathrooms



Perfect for zone heating.

Approx 500 sq. ft 4900 P Approx. 500 sq. ft. 4800 BTUs



Hard-wire ready Thermostat hard-wire ready




Glass viewing area is 18" in height



FIRE & ICE® Flame presentation. Three light strips allow for yellow, orange, blue, violet & rose colored flames

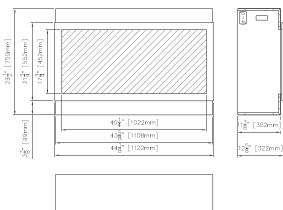


	102745-XT	102755-XT	102765-XT
Volts	120 AC	120 AC	120 AC
	60 Hz	60 Hz	60 Hz
Watts	1500 max	1500 max	1500 max
No Heater	25 watts	25 watts	25 watts
Motor Heater	19 watts	19 watts	19 watts
Appliance Width Appliance Height	43-5/8" 29-1/2"	53-5/8" 29-1/2"	63-5/8" 29-1/2"
Appliance Depth	12-5/8"	12-5/8"	12-5/8"
Gross Weight	94.6 lbs.	110 lbs.	127.6 lbs.
Plug Location	Left Side	Left Side	Left Side
Cord Length	70-7/8"	70-7/8"	70-7/8"
Rough Wall Opening	45" x 30"	55" x 30"	65" x 30"
BTU	4800	4800	4800

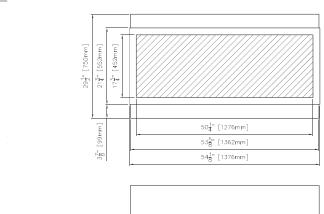


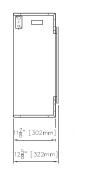
Additional media options available for purchase including life like log sets, please see back page for more details.





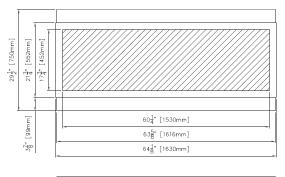
102745-XT







102755-XT












102765-XT 13 12













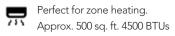


The WM-B by Amantii offers clean, contemporary aesthetics with no visible unsightly heat vents. Featuring our exclusive multi-colored state-of-the-art FIRE & ICE® flame presentation. The slim design allows for versatile applications including semi-flush mount within 2 x 4 walls. Standardized sizing allows for hassle free installation at any stage. Enjoy the warmth and beauty of the WM-B in your favorite living spaces, inside or outside.

KEY FEATURES: WM-B



Heater & Fan Flame operates with or without heat





Easy Install option
Can be fully roce Can be fully recessed. Can be semi-flush mounted* within a 2×4 wall. *SYM-XS surround required



FIRE & ICE ® Flame presentation Choose from combinations of yellow, orange, blue, violet & rose colored flames



For flame & heater



Clear Glass media is included



	WM-34-B	WM-42-B	WM-50-B	WM-60-B	WM-74-B	WM-88-B	WB-100-B
Volts	120	120	120	120	120	120	120
Amps	13	13	13	13	13	13	13
Watts	1200 max						
Heater On	1200 max						
	600 watts low						
Heater Off	22 watts						
Rotor Motor	1 at 5 watts						
Appliance Width	32-3/8"	42-1/4"	50-1/4"	60-1/4"	72-3/8"	88-1/4"	100-1/4"
Appliance Height	15-5/8"	15-5/8"	15-5/8"	15-5/8"	15-5/8"	15-5/8"	15-5/8"
Appliance Depth	5-1/2"	5-1/2"	5-1/2"	5-1/2"	5-1/2"	5-1/2"	5-1/2"
BTU	4500	4500	4500	4500	4500	4500	4500

Hidden venting and no grills. The heater is located at the top of the unit allowing heat to cascade down in front of the glass.



OPTIONAL SURROUNDSFor WM-B fireplaces in 50", 60" & 74" models only. See page 16 for more details.



Dark Grey





WM-B SURROUND OPTIONS

OPTIONAL SURROUNDS

Add a designer touch to your space with a beautifully finished Dark Grey or Bronze colored surround. These decorative surrounds will compliment all WM-B fireplaces: 34", 42", 50", 60", 74", 88", 100". The surrounds will arrive in a separate package.





Dark Grey

Bronze

For rooms where space may be at a premium, WM-B models can also be partially recessed within a 2 x 4 wall. The unit will sit 2" outside of the wall with 4" of the unit mounted inside.

- FOR SEMI-FLUSH MOUNT INSTALLATION This install option requires the Semi-Flush Mount Surround (SYM-XS) to finish the look of the fireplace.
 - The Semi-Flush Mount Surround has a black finish and has a depth of 2 1/4"
 - The Semi-Flush Mount Surround must be purchased separately. Ships in a separate box.
 - This application is only applicable to the WM-B models

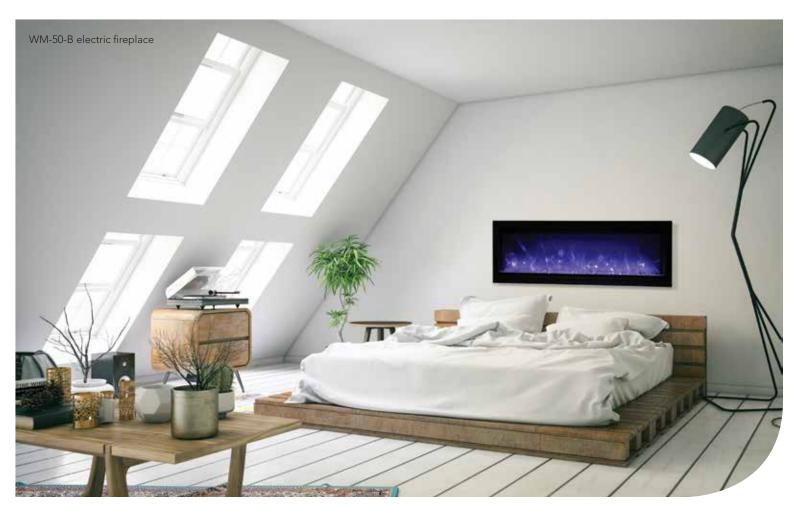


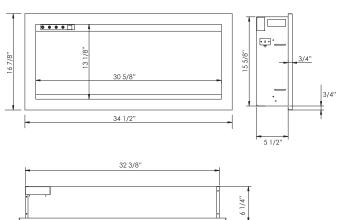
CLEAN FACE NO UNSIGHTLY VENTING

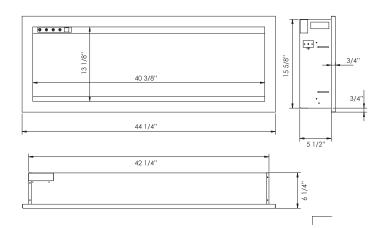
Unlike models made by other manufacturers, WM-B models are unencumbered by unsightly venting. Venting and grills take away from the aesthetics of a fireplace and the WB-B series have some of the biggest glass viewing areas in the industry. You'll see more of what is important - a beautiful, warm and comforting flame display.

HASSLE FREE INSTALLATION

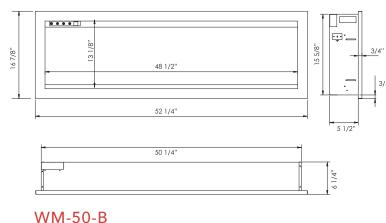
The SYMMETRY has been made with standardized unit sizing. This means that the opening for the fireplace can be made at any stage of a build, the appliance can be easily installed and finished with the included surround at the end of a project. The surround beautifully completes the fireplace without the need for finicky or costly finishing.









WM-34-B



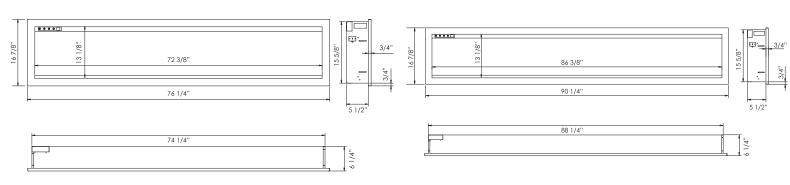


WM-60-B


WM-42-B







WM-74-B WM-88-B



WM-100-B



17

FIRE GLASS & MEDIA OPTIONS

Our decorative fire glass media is a beautiful addition to your electric fireplace. Turn your fireplace into an expressive work of art by simply adding our decorative fire glass media. Our fire glass adds a distinctly modern feel to your electric fireplace - mix colors and textures for a unique appearance.

Always wear protective gloves when handling fire glass media. One 5lb container of media will cover 1 square foot.



DESIGNER MEDIA KITS



DESIGN-MEDIA-BIRCH-15PCE

15-Piece Birch Log

NEW! Now includes an additional 4 mini logs (Not Shown)



Embers 2

Embers 3

Embers 4

DESIGN-MEDIA-RUSTIC-14PCE



DESIGN-MEDIA-LOG-6PCE



DECORATIVE MEDIA OPTIONS



FI-105-Diamond



FI-106-Diamond



FI-107-Diamond

Images are not to scale, please visit your local dealer to view the actual accessories. Variations in the color and shade are inherent in all printing processes, the actual colors may vary slightly from those shown in this brochure. Please visit your local dealer to view a sample.

> Note: Log sets and Designer Media Kits will fit in all sizes of the following models - Deep and Extra Tall ONLY (For the Design Media 11 piece, depending on the size of the fireplace model, some logs may not be needed.)

June 2020 Distributed By:



Phone: 800.986.1864