

OptiBean *Feel like a barista*.





## JUST ONE TOUCH AVVAY

Who doesn't love great coffee? Real coffee, freshly ground and just the right temperature. Something you take a moment to appreciate - no matter where you are or how busy you may be.

A perfect coffee starts with a perfect machine. OptiBean by Animo brews freshly ground coffee and many variations in no time. For any espresso-based drink you wish to serve.

Your perfect espresso is just one touch away.



## OptiBean. Feel like a barista.

## ONE TOUCH BREWING

OptiBean is user-friendly in every way. It is easy to set up and requires little maintenance. Simple to operate with easy-to-swipe touchscreen or ready-to-go keypad.

Brew your espresso, coffee or tea in a matter of seconds, with just one touch. It's as simple as that.



OPTIBEAN TOUCH

- + Easy to operate through the intuitive user interface
- + Simply swipe between pages
- + 24 easily programmable beverages
- + Follow the brewing process onscreen
- + Personal strength preferences are easily adjustable
- + Screensaver for logo, images, video or advertisement
- + Also available with push button panel



OPTIBEAN: The intelligent OptiBean espressomachine with ready-to-go push button panel. For those who like to push a button, a perfect espresso is just one press away.

## FLAVOUR AT ITS PUREST

A strong espresso, the perfect cappuccino or simply a delicious brew. It's all about flavour and that's what Animo's OptiBean delivers. The Italian brewing system makes your espresso the old-fashioned way, under just the right pressure. Pure taste topped with a delicious cream layer, whenever you want.

OptiBean is for connoisseurs, for purists, for anyone who loves real, fresh coffee. The perfect espresso is always at your fingertips.

- + OptiBean brews freshly ground coffee whenever you want
- + Choose from many varieties of espresso-based drinks
- + Program up to 24 of your favourite coffee recipes
- + Full-strength espresso or a mild cup of Joe? It's all possible with strength control
- + Instant (powdered) drinks, including (chocolate) milk
- + Separate tap for hot water, for your perfect cup of tea
- The mixer system has an adjustable mixer speed (rpm) for an excellent topping
- + User-friendly in every way
- + OptiBean 4, easy jug filling or integrated sugar with the extra ingredient canister.

#### **OPTIBEAN XL**

Love a bigger, fuller cup? In addition to OptiBean, OptiBean XL is equipped with an extra large espresso brewing system.



+ Fresh coffee beans



 Wide choice of espresso-based drinks, such as latte macchiato



+ Separate tap for hot water



OptiBean 4, 2 mixers and
 3 ingredient canisters

### DURABLE QUALITY

Brewing the best coffee is a technical matter too. OptiBean's Swiss-made grinder and Italian brewing system combine their strengths to provide the perfect espresso.

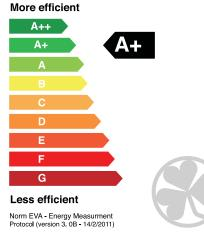
- OptiBean remains reliable, even with intensive use
- Reversed brewer, quiet in operation and no drip
- The grinder's ceramic discs will last a lifetime
- Available with standard or XL brewer for brewing large cups
- OptiBean is extensively tested by hand

OptiBean isn't just technically perfect, it's also durable. The materials and construction guarantee hassle-free use for years to come. And OptiBean is energy efficient, which is nice for you and the environment.

- The machine is constructed entirely from materials designed for long life and minimum maintenance
- + The primary material is stainless steel: long lasting and 100% recyclable
- OptiBean is energy-efficient, with an A+ rating thanks to:
  - LED lighting
  - Extra-insulated hot water tank (approximately 50% more efficient)
  - Intelligent Energy Saving Mode (in standby)



Reversed espresso brewer system; 230 V motor, silent, delicious crema and no drip





## TASTEFUL **DESIGN**

Good taste isn't just about coffee. Clean design lines and friendly LED lighting make OptiBean an eye-catching addition to any interior.

- + Inviting and user-friendly interface
- + Available with easy-to-swipe touchscreen or ready-to-go keypad
- + OptiBean is made from stainless steel with subtle detailing
- + Bright LED lighting can be adjusted to your own preference
- + Coloured front in any RAL colour
- + Beans are visible for the authentic espresso feeling
- Company-specific branding on the exterior of the machine (e.g. for private label purposes)
- + Winner iF Design Award 2018
- + German Design Award 2019 nominee





## AT EASE ANYWHERE

### Animo's OptiBean can be placed and used anywhere. For instance:

+ Office + Kiosk

+ Hotel + Athletic club

+ Restaurant + Care home

+ Supermarket + Exhibition center

- Hospital + Airport

+ Canteen + School

+ Breakfast room + Theater

+ Gas station ... and many more.















### MODELS AND MENUS



#### OPTIBEAN 2 / 2 XL TOUCH

- + Capacity of espresso system: 6.5 9.5 g Capacity of espresso system XL: 9.5 - 13.4 g
- + 1 bean canister and 1 instant canister
- + Bean canister: 1500 g
- + Instant canister / milk: ± 2300 g or chocolate: ± 2440 g (3.8 l)
- + Mixers: 1
- + 24 easily programmable beverages
- +  $(W \times D \times H)$ :  $409 \times 565 \times 792 \text{ mm}$



#### OPTIBEAN 2 / 2 XL

- + Capacity of espresso system: 6.5 9.5 g
  Capacity of espresso system XL: 9.5 13.4 g
- + 1 bean canister and 1 instant canister
- + Bean canister: 1500 g
- + Instant canister / milk: ± 2300 g or chocolate: ± 2440 g (3.8 l)
- + Mixers: 1
- + Drink buttons: 12
- +  $(W \times D \times H)$ : 409 × 565 × 792 mm



#### OPTIBEAN 3 / 3 XL TOUCH

- + Capacity of espresso system: 6.5 9.5 g Capacity of espresso system XL: 9.5 - 13.4 g
- + 1 bean canister and 2 instant canisters
- + Bean canister: 1500 g
- + Instant canister / milk:  $\pm$  970 g (1.6 l)
- + Instant canister / chocolate: ± 1030 g (1.6 l)
- + Mixers: 1
- + 24 easily programmable beverages
- +  $(W \times D \times H)$ :  $409 \times 565 \times 792 \text{ mm}$



#### OPTIBEAN 3 / 3 XL

- Capacity of espresso system: 6.5 9.5 g Capacity of espresso system XL: 9.5 - 13.4 g
- + 1 bean canister and 2 instant canisters
- + Bean canister: 1500 g
- + Instant canister / milk:  $\pm$  970 g (1.6 l)
- + Instant canister / chocolate: ± 1030 g (1.6 l)
- + Mixers: 1
- + Drink buttons: 12
- (W x D x H): 409 x 565 x 792 mm



10

#### OPTIBEAN 4 / 4 XL TOUCH

- + Capacity of espresso system: 6.5 9.5 g Capacity of espresso system XL: 9.5 - 13.4 g
- + 1 bean canister and 3 instant canisters
- + Bean canister: 1500 g
- + Instant canister / milk:  $\pm$  970 g (1.6 l)
- + Instant canister / chocolate: ± 1030 g (1.6 l)
- + Instant canister / milk:  $\pm 410$  g (1.0 l)
- + Instant canister / chocolate: ± 610 g (1.0 l)
- + Instant canister / sugar: 750 g (1.0 l)
- + Instant canister / coffee: 200 g (1.0 l)
- + Mixers: 2
- + 24 easily programmable beverages
- + (W x D x H): 455 x 565 x 792 mm



#### DRINK OPTIONS

Drink options depend on the ingredients that you select for each canister. Adjustable controls make it easy to change the options.

DRINK OPTIONS	OptiBean 2 (XL) Touch	OptiBean 3 (XL) Touch	OptiBean 4 (XL) Touch
Coffee (thermos jugs)	✓	✓	✓
Coffee with milk	✓	✓	✓
Coffee with sugar	•	•	✓
Coffee milk & suger	•	•	✓
Espresso	✓	✓	✓
Cappuccino	✓	✓	✓
Latte Macchiato	✓	✓	✓
Coffee choc	•	✓	✓
Chocolate milk	•	✓	✓
Wiener Melange		✓	✓
Hot water	✓	✓	✓
Espresso Choc	•	✓	✓
Decaf	•	•	•
Tea	•	•	•
Hot milk	•	•	•
Hot chocolate	•	•	•
Double Espresso	•	•	•
Instant coffee	•	•	•
Soup			•
Cold water	•	•	•

- ✓ STANDARD FACTORY SETTINGS
- ADJUSTABLE (DEPENDING ON CHOSEN INGREDIENTS)
- POSSIBLE WITH A COOLING UNIT IN THE BASE CABINET

#### CAPACITY OF INGREDIENT CANISTERS

	Bean hopper	Canister 1.0 l	Canister 1.6 l	Canister 3.8
Coffee bean	s ± 1500 gr / 200 cups	-	-	-
Topping	-	± 410 gr / 28 cups	± 970 gr / 138 cups	± 2300 gr / 150 cups
Chocolate	-	± 610 gr / 35 cups	± 1000 gr / 60 cups	± 2440 gr / 140 cups
Sugar	-	± 750 gr / 250 cups	-	-
Instant coffee	-	± 200 gr / 100 cups	-	-

The canister capacities can easily be enlarged. (See options)

#### **FEATURES**

- + Reversed espresso brewing system
- + Double outlet for the real espresso experience
- Available with easy-to-swipe touchscreen or ready-to-go keypad
- Company logo, image, video or advertisement as screensaver (OptiBean Touch)
- + Ceramic coffee grinder mechanism (Ditting®)
- + Canister for fresh coffee beans
- + Available with 1, 2 or 3 canisters for instant ingredients
- + Mixer system with adjustable mixer speed (RPM)
- + Make two cups at once (in 2 brewing cycles)
- + Separate taps for coffee and hot water
- + Water temperature control
- + Strength control
  (also for milk and sugar)
- + Adjustable OptiLight LED lighting
- + Intelligent Energy Saving Mode
- + Cleaning program (access on control panel)
- + Usage counter
- + Insulated stainless steel boiler
- + Adjustable cup tray
- + Suitable for cups and thermos jugs
- + Energy label A+

	Bean	In	ter	
	hopper	1.0	1.61	3.8 1
OB 2	1	-	-	1
ОВ 3	1	-	2	÷
OB 4	1	1	2	-

## OPTIONS AND ACCESSORIES

#### **OPTIONS**

- + Cup detection, so coffee can only be made when a cup is present
- + Compatible with various payment systems (MDB)
- + Hot and cold from one machine (cooling unit in lower cabinet)
- + Coloured front in any RAL colour (standard model comes in black, white or stainless steel)
- + Company-specific branding on the exterior of the machine



+ Coin mechanism, coin changer (nri) or cashless payment system

#### **ACCESSORIES**

- + Water filter
- + Cup warmer (KKWn)
- + Thermos jug 1 l
- + Grindz™ coffee grinder cleaner
- + Cleaning kit
- + Cleaning tablets
- + Coffee fur remover
- + Descaling agent
- + Maintenance kit
- + Drainage hose set



Cup dispenser
 Stainless-steel cup dispenser, suitable
 for different sizes of coffee cups.
 Suitable for wall mounting.



Base cabinet in black.
 Useful for storing ingredient refills,
 sugar, milk and stirrers. The rear
 panel is recessed to make room for
 connections and, possibly, a filter.
 Available with or without cooling
 unit.



Canister extension for beans
With each canister extension, the
bean canister capacity will increase
by 700 g (± 75 cups).

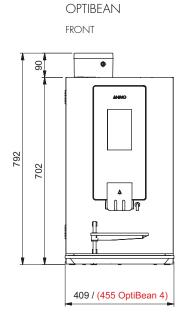


+ Stand-alone set

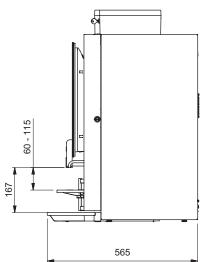
No main water supply? Use the
Flojet water pump. The complete set
consists of a pump, water tank and
six-meter connecting hose, which
can be easily installed in a base
cabinet.

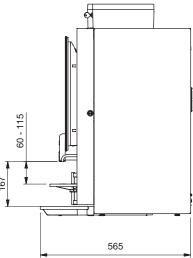
### TECHNICAL **SPECIFICATIONS**

- + Brewing time, cup (120 ml): 25 30 sec
- Hourly capacity: 120 cups (120 ml) / 14 l
- + Display OptiBean Touch: 7" touchscreen
- + Adjustable cup tray: 60 115 mm
- + Max. tap height: 167 mm
- + Rotary pump (Procon®): 10 bar
- + Power supply: 220-240V / 50-60Hz / 2275W
- + Water connection: 3/4"
- + Waste canister volume: 7 l (± 130 cups)
- + Insulated stainless steel boiler (1.1 l) with 1800W element and boil-dry protection
- + Ceramic grinding mechanism (Ditting®) for ultra long-life (300.000 cups)









SIDE VIEW RIGHT



BACKSIDE





We make coffee machines and equipment for people who want to serve good coffee. User-friendly machines with a variety of options that are durable and convenient to maintain.

Our machines deliver a wide range of fresh, hot beverages time after time. Everything from freshly ground espresso, cappuccino or latte macchiato to tea, hot chocolate and instant soup.

We've been doing business for over 70 years in more than 100 countries worldwide.

Because good coffee takes a good machine.

And a good machine takes experience, expertise and dedication.

DEDICATED TO EVERY CUP

# 1006375 REV. 3.0 - 161219

### MWW.ANIMO.EU

Animo B.V. Headquarters Assen - Netherlands

Sales Netherlands **Export Department** info@animo.nl +31 (0)592 376 376

Animo B.V.B.A. Belgium info@animo.be +32 (0)33 130 308

Animo France France info@animo-france.fr +33 (0) 3 80 25 06 60

Animo GmbH Germany info@animo-gmbh.de +49 (0)541 971 250













