Led Downlight



Introduction

Dimmable LED Downlight with side-lit technology. Dimmable brightness from 5% to 100% .120 degrees luminous flux angle. High color rendering, CRI over 80. Comfortable lighting provides the best eye protection for your work and life. Wide range of application. The Installation place is changeable, Bedroom, Bathroom, Dinning Room, Etc

Features

- Ultra thin structure: thickness of the frame is 12mm.
- IP44, good dustproof and moisture-proof performance.
- 120° beam angle.
- Triac dimming.
- Simple operation and easy install.

Application Areas

Office & school lighting: office room, meeting room, class room etc. Commercial lighting: shopping mall, super market, retailer shops etc. Other situations: hospital, laboratory, dust-free workshop etc.



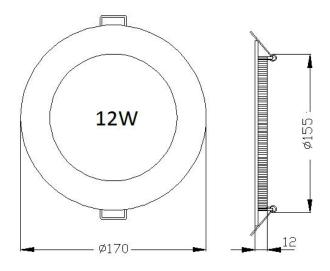




SKU	DOWN-4000K-12W				
Dimension(mm)	Ø175*12				
Cutout (mm)	Ø155				
Watt(W)	12W				
Rated Input Voltage(V)	AC220V				
Input Voltage(V)	AC200-240V 50/60Hz				
LED Module Input	-				
Light Source	SMD LED				
SDCM	<6				
ССТ	Natural white 4000K				
Luminous Flux (lm) ±10%	840				
CRI	≥80 RA				
Beam Angle (°)	120°				
UGR	UGR<22 (UGR<19 for option)				
LED Driver	External driver				
Dimming Option	Triac Dimming				
Sensor	-				
Emergency Kits	-				
Electrical Class	Class II				
Ingress Protection (IP Rating)	IP44				
Impact Resistance (IK Rating)	-				
Product Finishing(Base)	White RAL 9016				
Materials of Optics	PMMA				
Materials of Housing	PS (Diffuser plate) / Aluminium (Frame)				
Lifetime (hr)	30,000hrs				
Glow wire test (°C)	-				
Operating Temp. (℃)	-20℃~+45℃				
Storage Temp. (℃)	- 20°C ~+65°C				
Installation	Recessed				
Included Driver					
Output Voltage range	DC30-40V				
Rated output current	300mA				
Setup, Rise Time	<0.5\$				
Flickering Index	- (flicker free)				
Input Current	0.057A				
Rated Input Current	0.06A				
Power Factor	≥0.9				
THD	≤15%/220Vac				
Efficiency	≥85%/220Vac				
No load wattage	≤lW				
Short circuit protection	PASS				
Over voltage protection	PASS				
Over temperature protection	PASS				
Withstand voltage	I/P-O/P: 3.0KVac,<5mA 60S				
Isolation Resistance	I/P-O/P,I/P-FG,O/P-FG:500VDC,>100MΩ				



Dimension (mm)



Packing information

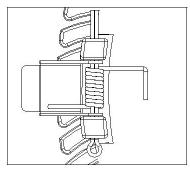
Model	Size (mm)	Product Weight (Kg)		Outcarton size	QTY/CTN	
		N.W/CTN	G.W/CTN	(W*L*H)	Innercarton	outcarton
DOWN-4000K-12W	Ø175*12	11.5	15	74*26*44cm	5pcs	40pcs



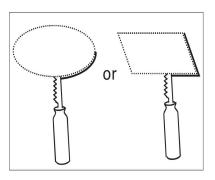
Installation Procedure

WARNING!!!

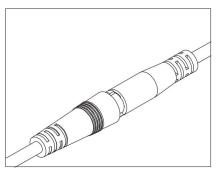
- Switch off the power before installation / maintenance.
- Switch on only after complete installation and examination of the circuit.
- Professional electrician for installation and maintenance only.
- 1. First of all, switch off the power.
- 2. Open a hole on the ceiling as required cutout size.
- 3. Connect power supply and AC circuit for the downlight.
- 4. Stuff the lamp into the hole, finish installation.



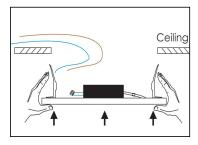
1, Mounting clips assembled as shown



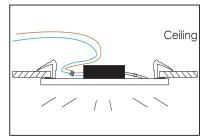
2, Open a hole according to the cutout size of the LED Downlight.



3, Connect the LED Downlight with the driver.



4, Connect the driver and AC circuit. Hold back the spring clip then push the LED Downlight into the hole.



5, Complete installation.

© 2021 Purpl B.V. - All rights reserved. Purpl retains the right to modify product specifications without any prior notice or obligation and does not assume any liability for any consecuences of using this document. Subject to errors andprinting errors.



