



HM403T_R26 TRANSFORMER

FULLY-AUTOMATIC UNIT

HM403T_R26 is a fully-automatic, three-channel heat treatment unit for preheating and annealing metal objects. Setting, control, monitoring and documentation of heat treatment parameters are carried out by the computerized Heatmasters 'Control System. HM403T_R26 provides accurate heat treatment and easy documentation. HM403T_R26 can be long-distance controlled.





HM403T_R26 TRANSFORMER

PROGRAMMING

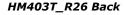
Heat treatment parameters are programmed in the memory of the HM-Rigel26 -controller and heating can be started at any desired time. HM403T_R26 will carry out the programmed heat treatment process according to the given stages.

DATA REGISTRATION

The unit registers the achieved heat treatment results in its memory, which enables easy preparation of heat treatment documents. A separate temperature recorder is not needed.

CAPACITY

HM403T_R26 has three heating channels and three independent programming alternatives. Twelve standard size heating elements can be connected to the unit, four elements to each channel. The signal lights of HM403T_R26 will indicate any disturbances in the electrical network and/or in the heating elements, as well as any other disturbances during the heat treatment.







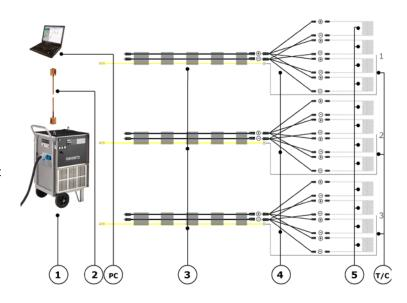
BASIC EQUIPMENT HM403T_R26

Basic equipment combination of HM403T_R26 includes items mentoned in table below

HM403T_R26 equipment

HM403T_R26 -standard combination:

	Qty	Code	Product
Α	1	1001524	HM403T_R26 heat treatment unit
В	1	1300502	Data cable between the PC and the heating unit
С	1		With HM25 software (PC)
D	3	1101010	Secondary cable set-50-12,5
E	6	1102006	Splitter-4-16-2,0
F	12	200xxxx	Heating elements
G	3	1600804	Thermocouple wire



Secondary cables are marked with channel number to avoid wrong connections.

Cables are also marked with heating unit`s serial number, so they are following the machine everywhere.

Heat treatment certificates can be printed with a normal office printer from the PC`s memory.

ACCESSORIES USED WITH HM403T_R26 UNIT

Following optional accessories are available for HM403T_R26 heat treatment equipment:

Code	Product
1200506	Compensating cable-13,5 Additional cable when using two measuring points in one channel
1101026	Secondary cable extension set-50-12,5 - L = 12,5 m - (+/-) power cables Ø50mm² - Compensating cable Cables binded together with shrink plastic
1101034	Secondary cable extension set-50-25,0 - L = 25,0 m - (+/-) power cables Ø50mm² - Compensating cable Cables binded together with shrink plastic
3900557	HM-Rigel26-GSM set Enables longdistance control and alarms
3900534	HM-Rigel26-RK6 card Enables six extra measuring points
2102006	Radio modem set
1300506	USB-RS232 adapter

Compensating cable-13,5 is a single cable for extra T/C of the heating channel. The cable can be integrated to the secondary cable set if so required.

Standard length of secondary cable set is 12,5 m and it can be extended with cable sets mentioned in table. Cables are made of several sets, so they are easier to handle.

HM-Rigel26-GSM set enables wireless contact to the heating unit from the PC, alarms to gsm phone and to receive information of the status of the heating process to the gsm phone.

HM-Rigel26-RK6 card enables to measure and record temperature from six extra measuring points. The feature is for recording only.

Radio modem technology gives possibility for wireless connection between the PC and the heating unit. This solution is mostly used on site operations. Depending of the environment and used antenna the distance can be even 2000 m.

HM403T_R26 TECHNICAL DATA

400V/3-phase/50Hz
40 kVA;ED 100%
63A slow
70V
With ground fault (circuit) interrupter
3x200A
2 x 230V, 10A
12 heating elements with maximum power of 3,45kW can be connected. Four elements per channel
20 1050 °C
HM-Rigel26 controller with HM25 software
Signal lights
Optional long distance alarm to a mobile phone when using HM-Rigel26 GSM alarm card
600
600
1020
150

TOOLS NEEDED IN THE HEAT TREATMENT WORK

Following tools and consumables are necessary in most heat treatment operations with HM403T_R26 and other heat treatment units:

Code	Product
1500510	HM190 T/C attachment unit including leather case
1600804	T/C wire-K-0,8-871, Thermocouple wire, k-type, \emptyset 0,8mm, heat resistance up to 870 °C, 1 coil = 300m
1600805	T/C wire-K-0,8-1427, Thermocouple wire, k-type, Ø0,8mm, heat resistance up to 1400 °C, 1 coil = 300m
1700502	Band tensioner
1700504	Band clip sealer
1700506	Steel band 0,5x16mm
1700507	Case for steel band
1700508	Band clip (2000 pc/pack)
1801506	Class fiber cloth, in preheating works
1800505	Mineral wool PV100-VM50, in post weld heat treatment works

Accessories

Code Product


1300506 USB-RS232 adapter



HM190 T/C attachment unit including leather case



Thermocouple wire



Steel band and the case

